

Date Range from 01/01/2020 to 31/12/2024

January 2020	Average Duration Utilities	Quantity	Average Duration Authority	Quantity
Major (1)	19.15	(13)	3.13	(55)
Standard (2)	7.07	(14)	7.50	(2)
Minor (3)	1.82	(140)	1.60	(67)
Immediate - Urgent (4)	4.04	(136)	1.33	(3)
Immediate - Emergency (5)	4.05	(19)	0.00	(0)

February 2020	Average Duration Utilities	Quantity	Average Duration Authority	Quantity
Major (1)	36.22	(18)	4.41	(29)
Standard (2)	5.67	(12)	7.00	(3)
Minor (3)	1.77	(164)	1.68	(41)
Immediate - Urgent (4)	3.83	(105)	0.00	(0)
Immediate - Emergency (5)	4.70	(30)	1.00	(4)

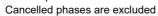
March 2020	Average Duration Utilities	Quantity	Average Duration Authority	Quantity
Major (1)	11.88	(8)	3.40	(10)
Standard (2)	6.72	(25)	5.62	(13)
Minor (3)	1.92	(142)	2.13	(40)
Immediate - Urgent (4)	3.39	(126)	1.00	(4)
Immediate - Emergency (5)	4.58	(19)	0.00	(0)



Selection Criteria

Works selected where Actual Start date is within the Date Range. Average duration of Works by Works Category for SU Works (Class 1) and HA Works

Average duration of Works by Works Category for SU Works (Class 1) and HA Works (Class 2).





Date Range from 01/01/2020 to 31/12/2024

April 2020	Average Duration Utilities	Quantity	Average Duration Authority	Quantity
Major (1)	4.73	(11)	0.71	(7)
Standard (2)	8.15	(27)	7.40	(5)
Minor (3)	2.27	(117)	1.09	(22)
Immediate - Urgent (4)	2.84	(96)	0.00	(0)
Immediate - Emergency (5)	5.47	(19)	0.00	(0)

May 2020	Average Duration Utilities	Quantity	Average Duration Authority	Quantity
Major (1)	5.33	(6)	1.20	(40)
Standard (2)	4.67	(18)	7.00	(2)
Minor (3)	2.20	(136)	0.90	(20)
Immediate - Urgent (4)	2.86	(103)	1.00	(1)
Immediate - Emergency (5)	4.06	(17)	0.00	(0)


June 2020	Average Duration Utilities	Quantity	Average Duration Authority	Quantity
Major (1)	16.70	(10)	3.29	(73)
Standard (2)	6.71	(21)	2.90	(10)
Minor (3)	1.77	(139)	1.02	(48)
Immediate - Urgent (4)	3.10	(147)	0.80	(5)
Immediate - Emergency (5)	3.55	(22)	1.00	(1)



Selection Criteria

Works selected where Actual Start date is within the Date Range.

Average duration of Works by Works Category for SU Works (Class 1) and HA Works (Class 2).





Date Range from 01/01/2020 to 31/12/2024

July 2020	Average Duration Utilities	Quantity	Average Duration Authority	Quantity
Major (1)	14.86	(14)	91.00	(20)
Standard (2)	5.45	(38)	4.33	(6)
Minor (3)	1.70	(178)	1.74	(42)
Immediate - Urgent (4)	3.31	(160)	2.00	(1)
Immediate - Emergency (5)	3.56	(9)	0.00	(0)

August 2020	Average Duration Utilities	Quantity	Average Duration Authority	Quantity
Major (1)	13.09	(11)	1.67	(6)
Standard (2)	5.22	(27)	6.00	(10)
Minor (3)	1.58	(116)	1.82	(39)
Immediate - Urgent (4)	3.24	(112)	1.63	(8)
Immediate - Emergency (5)	3.62	(21)	6.00	(1)


September 2020	Average Duration Utilities	Quantity	Average Duration Authority	Quantity
Major (1)	28.26	(19)	19.90	(10)
Standard (2)	4.95	(38)	5.75	(4)
Minor (3)	1.44	(132)	1.12	(51)
Immediate - Urgent (4)	3.01	(125)	1.00	(3)
Immediate - Emergency (5)	3.77	(13)	0.00	(0)



Selection Criteria

Works selected where Actual Start date is within the Date Range.

Average duration of Works by Works Category for SU Works (Class 1) and HA Works (Class 2).





Date Range from 01/01/2020 to 31/12/2024

October 2020	Average Duration Utilities	Quantity	Average Duration Authority	Quantity
Major (1)	16.88	(17)	5.20	(20)
Standard (2)	4.86	(42)	4.70	(10)
Minor (3)	1.50	(146)	1.75	(115)
Immediate - Urgent (4)	3.83	(150)	1.09	(11)
Immediate - Emergency (5)	3.37	(27)	0.00	(0)

November 2020	Average Duration Utilities	Quantity	Average Duration Authority	Quantity
Major (1)	11.13	(16)	17.59	(17)
Standard (2)	4.69	(45)	5.88	(8)
Minor (3)	1.43	(143)	1.13	(69)
Immediate - Urgent (4)	2.97	(127)	2.00	(4)
Immediate - Emergency (5)	3.93	(29)	0.00	(0)


December 2020	Average Duration Utilities	Quantity	Average Duration Authority	Quantity
Major (1)	12.67	(3)	28.54	(13)
Standard (2)	5.11	(27)	3.67	(3)
Minor (3)	1.46	(119)	1.00	(53)
Immediate - Urgent (4)	3.17	(134)	1.00	(8)
Immediate - Emergency (5)	4.45	(22)	0.00	(0)



Selection Criteria

Works selected where Actual Start date is within the Date Range.

Average duration of Works by Works Category for SU Works (Class 1) and HA Works (Class 2).





Date Range from 01/01/2020 to 31/12/2024

January 2021	Average Duration Utilities	Quantity	Average Duration Authority	Quantity
Major (1)	39.08	(12)	6.64	(11)
Standard (2)	4.59	(39)	10.00	(1)
Minor (3)	1.46	(133)	5.24	(59)
Immediate - Urgent (4)	3.46	(111)	1.00	(1)
Immediate - Emergency (5)	4.50	(20)	0.00	(0)

February 2021	Average Duration Utilities	Quantity	Average Duration Authority	Quantity
Major (1)	11.60	(15)	2.63	(8)
Standard (2)	5.82	(39)	2.80	(5)
Minor (3)	1.61	(135)	1.07	(57)
Immediate - Urgent (4)	3.76	(154)	1.50	(2)
Immediate - Emergency (5)	3.81	(32)	0.00	(0)

March 2021	Average Duration Utilities	Quantity	Average Duration Authority	Quantity
Major (1)	23.71	(28)	14.53	(19)
Standard (2)	5.14	(49)	5.50	(2)
Minor (3)	1.41	(158)	1.16	(44)
Immediate - Urgent (4)	3.46	(155)	1.57	(7)
Immediate - Emergency (5)	3.69	(29)	175.50	(2)



Selection Criteria

Works selected where Actual Start date is within the Date Range. Average duration of Works by Works Category for SU Works (Class 1) and HA Works (Class 2).

Phases not yet started are excluded, this may result in fluctuations in data compared to future report runs for the same date range.





Date Range from 01/01/2020 to 31/12/2024

April 2021	Average Duration Utilities	Quantity	Average Duration Authority	Quantity
Major (1)	28.40	(10)	42.90	(20)
Standard (2)	5.03	(36)	2.50	(2)
Minor (3)	1.39	(165)	1.06	(48)
Immediate - Urgent (4)	3.25	(113)	1.00	(16)
Immediate - Emergency (5)	3.00	(28)	0.00	(0)

May 2021	Average Duration Utilities	Quantity	Average Duration Authority	Quantity
Major (1)	10.81	(16)	1.95	(38)
Standard (2)	4.70	(47)	4.00	(4)
Minor (3)	1.46	(171)	1.34	(77)
Immediate - Urgent (4)	3.00	(135)	1.00	(20)
Immediate - Emergency (5)	2.63	(16)	0.00	(0)

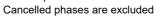
June 2021	Average Duration Utilities	Quantity	Average Duration Authority	Quantity
Major (1)	15.13	(16)	49.67	(18)
Standard (2)	5.28	(32)	7.00	(2)
Minor (3)	1.50	(156)	1.02	(61)
Immediate - Urgent (4)	3.17	(150)	2.50	(4)
Immediate - Emergency (5)	3.57	(14)	0.00	(0)



Selection Criteria

Works selected where Actual Start date is within the Date Range.

Average duration of Works by Works Category for SU Works (Class 1) and HA Works (Class 2).





Date Range from 01/01/2020 to 31/12/2024

July 2021	Average Duration Utilities	Quantity	Average Duration Authority	Quantity
Major (1)	14.13	(8)	3.36	(11)
Standard (2)	6.38	(21)	0.00	(0)
Minor (3)	1.32	(167)	1.31	(59)
Immediate - Urgent (4)	3.15	(131)	1.50	(4)
Immediate - Emergency (5)	2.22	(18)	0.00	(0)

August 2021	Average Duration Utilities	Quantity	Average Duration Authority	Quantity
Major (1)	23.00	(8)	24.63	(16)
Standard (2)	5.04	(28)	4.42	(12)
Minor (3)	1.48	(147)	1.20	(59)
Immediate - Urgent (4)	3.04	(125)	4.00	(1)
Immediate - Emergency (5)	4.12	(17)	0.00	(0)


September 2021	Average Duration Utilities	Quantity	Average Duration Authority	Quantity
Major (1)	3.20	(5)	10.76	(29)
Standard (2)	5.05	(38)	3.67	(6)
Minor (3)	1.64	(154)	1.40	(90)
Immediate - Urgent (4)	3.42	(171)	0.00	(2)
Immediate - Emergency (5)	3.50	(16)	0.00	(0)



Selection Criteria

Works selected where Actual Start date is within the Date Range.

Average duration of Works by Works Category for SU Works (Class 1) and HA Works (Class 2).





Date Range from 01/01/2020 to 31/12/2024

October 2021	Average Duration Utilities	Quantity	Average Duration Authority	Quantity
Major (1)	9.89	(9)	1.38	(34)
Standard (2)	5.00	(29)	5.67	(6)
Minor (3)	1.32	(141)	1.09	(80)
Immediate - Urgent (4)	3.19	(159)	2.00	(2)
Immediate - Emergency (5)	3.39	(36)	0.00	(0)

November 2021	Average Duration Utilities	Quantity	Average Duration Authority	Quantity
Major (1)	16.88	(8)	2.94	(18)
Standard (2)	4.69	(32)	6.25	(4)
Minor (3)	1.72	(209)	1.38	(78)
Immediate - Urgent (4)	3.43	(157)	1.50	(2)
Immediate - Emergency (5)	3.31	(42)	0.00	(0)

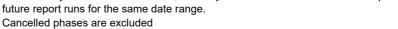
December 2021	Average Duration Utilities	Quantity	Average Duration Authority	Quantity
Major (1)	7.50	(4)	2.82	(11)
Standard (2)	4.43	(28)	4.00	(2)
Minor (3)	1.47	(110)	1.40	(35)
Immediate - Urgent (4)	2.85	(103)	0.00	(1)
Immediate - Emergency (5)	3.89	(18)	0.00	(0)



Selection Criteria

Works selected where Actual Start date is within the Date Range.

Average duration of Works by Works Category for SU Works (Class 1) and HA Works (Class 2).







Date Range from 01/01/2020 to 31/12/2024

January 2022	Average Duration Utilities	Quantity	Average Duration Authority	Quantity
Major (1)	3.44	(9)	4.50	(12)
Standard (2)	5.88	(33)	0.00	(0)
Minor (3)	1.58	(151)	1.18	(84)
Immediate - Urgent (4)	3.21	(117)	2.00	(1)
Immediate - Emergency (5)	2.56	(27)	1.75	(4)

February 2022	Average Duration Utilities	Quantity	Average Duration Authority	Quantity
Major (1)	14.53	(15)	20.25	(12)
Standard (2)	4.69	(29)	5.77	(13)
Minor (3)	1.48	(172)	1.26	(81)
Immediate - Urgent (4)	3.38	(95)	0.00	(0)
Immediate - Emergency (5)	3.54	(24)	1.00	(1)


March 2022	Average Duration Utilities	Quantity	Average Duration Authority	Quantity
Major (1)	9.58	(12)	4.20	(5)
Standard (2)	5.64	(28)	6.00	(8)
Minor (3)	1.47	(211)	1.26	(80)
Immediate - Urgent (4)	2.92	(143)	0.50	(2)
Immediate - Emergency (5)	4.74	(38)	2.50	(2)



Selection Criteria

Works selected where Actual Start date is within the Date Range.

Average duration of Works by Works Category for SU Works (Class 1) and HA Works (Class 2).





Date Range from 01/01/2020 to 31/12/2024

April 2022	Average Duration Utilities	Quantity	Average Duration Authority	Quantity
Major (1)	21.80	(5)	2.21	(14)
Standard (2)	4.25	(20)	6.67	(3)
Minor (3)	1.35	(196)	1.10	(72)
Immediate - Urgent (4)	2.93	(89)	1.00	(1)
Immediate - Emergency (5)	4.84	(25)	2.50	(2)

May 2022	Average Duration Utilities	Quantity	Average Duration Authority	Quantity
Major (1)	9.69	(13)	3.48	(33)
Standard (2)	4.81	(21)	3.67	(3)
Minor (3)	1.68	(210)	1.66	(74)
Immediate - Urgent (4)	3.25	(106)	3.00	(2)
Immediate - Emergency (5)	3.10	(21)	1.00	(1)

June 2022	Average Duration Utilities	Quantity	Average Duration Authority	Quantity
Major (1)	5.95	(20)	2.60	(35)
Standard (2)	5.29	(21)	5.71	(7)
Minor (3)	1.50	(207)	1.22	(60)
Immediate - Urgent (4)	3.09	(110)	1.00	(2)
Immediate - Emergency (5)	3.17	(23)	1.50	(2)



Selection Criteria

Works selected where Actual Start date is within the Date Range.

Average duration of Works by Works Category for SU Works (Class 1) and HA Works (Class 2).

Phases not yet started are excluded, this may result in fluctuations in data compared to future report runs for the same date range.





Date Range from 01/01/2020 to 31/12/2024

July 2022	Average Duration Utilities	Quantity	Average Duration Authority	Quantity
Major (1)	12.90	(10)	4.25	(20)
Standard (2)	5.56	(39)	4.00	(1)
Minor (3)	1.61	(191)	1.20	(75)
Immediate - Urgent (4)	2.93	(123)	1.00	(1)
Immediate - Emergency (5)	3.00	(19)	0.00	(0)

August 2022	Average Duration Utilities	Quantity	Average Duration Authority	Quantity
Major (1)	7.71	(7)	4.63	(16)
Standard (2)	4.96	(27)	5.75	(4)
Minor (3)	1.77	(115)	1.24	(68)
Immediate - Urgent (4)	3.41	(127)	0.00	(0)
Immediate - Emergency (5)	2.85	(20)	0.00	(0)

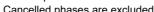
September 2022	Average Duration Utilities	Quantity	Average Duration Authority	Quantity
Major (1)	18.94	(16)	2.89	(19)
Standard (2)	6.70	(40)	4.00	(2)
Minor (3)	1.58	(191)	1.46	(46)
Immediate - Urgent (4)	3.26	(146)	0.00	(0)
Immediate - Emergency (5)	3.90	(20)	0.00	(0)



Selection Criteria

Works selected where Actual Start date is within the Date Range. Average duration of Works by Works Category for SU Works (Class 1) and HA Works (Class 2).

Phases not yet started are excluded, this may result in fluctuations in data compared to future report runs for the same date range.







Date Range from 01/01/2020 to 31/12/2024

October 2022	Average Duration Utilities	Quantity	Average Duration Authority	Quantity
Major (1)	27.29	(24)	1.48	(27)
Standard (2)	6.45	(49)	4.50	(4)
Minor (3)	1.90	(217)	1.40	(85)
Immediate - Urgent (4)	4.26	(119)	1.00	(1)
Immediate - Emergency (5)	2.59	(17)	1.00	(1)

November 2022	Average Duration Utilities	Quantity	Average Duration Authority	Quantity
Major (1)	16.17	(12)	4.57	(7)
Standard (2)	5.62	(50)	4.50	(6)
Minor (3)	1.85	(238)	1.20	(96)
Immediate - Urgent (4)	2.98	(144)	1.00	(1)
Immediate - Emergency (5)	4.20	(20)	3.00	(1)


December 2022	Average Duration Utilities	Quantity	Average Duration Authority	Quantity
Major (1)	12.83	(6)	1.00	(2)
Standard (2)	5.35	(17)	4.00	(4)
Minor (3)	1.63	(188)	1.12	(43)
Immediate - Urgent (4)	3.55	(141)	0.00	(0)
Immediate - Emergency (5)	9.22	(18)	0.00	(0)



Selection Criteria

Works selected where Actual Start date is within the Date Range.

Average duration of Works by Works Category for SU Works (Class 1) and HA Works (Class 2).





Date Range from 01/01/2020 to 31/12/2024

January 2023	Average Duration Utilities	Quantity	Average Duration Authority	Quantity
Major (1)	14.23	(31)	1.00	(6)
Standard (2)	6.10	(52)	4.00	(1)
Minor (3)	1.94	(265)	1.22	(74)
Immediate - Urgent (4)	3.42	(118)	1.50	(2)
Immediate - Emergency (5)	6.07	(28)	1.00	(1)

February 2023	Average Duration Utilities	Quantity	Average Duration Authority	Quantity
Major (1)	22.30	(23)	2.00	(5)
Standard (2)	5.36	(56)	5.80	(5)
Minor (3)	1.93	(275)	1.11	(63)
Immediate - Urgent (4)	3.30	(104)	0.00	(0)
Immediate - Emergency (5)	4.56	(9)	1.00	(3)


March 2023	Average Duration Utilities	Quantity	Average Duration Authority	Quantity
Major (1)	16.25	(32)	5.33	(3)
Standard (2)	5.37	(110)	7.00	(2)
Minor (3)	1.89	(280)	1.12	(84)
Immediate - Urgent (4)	3.19	(127)	0.00	(0)
Immediate - Emergency (5)	7.00	(21)	7.75	(4)



Selection Criteria

Works selected where Actual Start date is within the Date Range.

Average duration of Works by Works Category for SU Works (Class 1) and HA Works (Class 2).





Date Range from 01/01/2020 to 31/12/2024

April 2023	Average Duration Utilities	Quantity	Average Duration Authority	Quantity
Major (1)	7.80	(15)	1.61	(23)
Standard (2)	5.96	(70)	2.50	(2)
Minor (3)	1.77	(303)	1.13	(84)
Immediate - Urgent (4)	3.43	(120)	0.00	(0)
Immediate - Emergency (5)	7.38	(8)	0.00	(0)

May 2023	Average Duration Utilities	Quantity	Average Duration Authority	Quantity
Major (1)	24.48	(31)	1.41	(22)
Standard (2)	6.42	(91)	5.00	(1)
Minor (3)	1.89	(255)	4.96	(70)
Immediate - Urgent (4)	3.16	(112)	1.00	(1)
Immediate - Emergency (5)	4.08	(12)	1.60	(5)

June 2023	Average Duration Utilities	Quantity	Average Duration Authority	Quantity
Major (1)	14.29	(21)	7.14	(14)
Standard (2)	5.84	(115)	0.00	(0)
Minor (3)	1.94	(281)	1.34	(124)
Immediate - Urgent (4)	3.59	(154)	1.00	(13)
Immediate - Emergency (5)	3.45	(11)	1.00	(3)

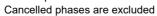


Selection Criteria

Works selected where Actual Start date is within the Date Range.

Average duration of Works by Works Category for SLI Works (Class 1) are

Average duration of Works by Works Category for SU Works (Class 1) and HA Works (Class 2).





Date Range from 01/01/2020 to 31/12/2024

July 2023	Average Duration Utilities	Quantity	Average Duration Authority	Quantity
Major (1)	17.78	(23)	49.11	(9)
Standard (2)	5.94	(88)	5.00	(5)
Minor (3)	1.84	(303)	1.60	(131)
Immediate - Urgent (4)	2.99	(143)	1.00	(10)
Immediate - Emergency (5)	5.44	(18)	1.00	(8)

August 2023	Average Duration Utilities	Quantity	Average Duration Authority	Quantity
Major (1)	19.06	(18)	5.31	(29)
Standard (2)	9.10	(59)	7.41	(22)
Minor (3)	1.86	(223)	4.28	(100)
Immediate - Urgent (4)	3.13	(136)	1.11	(18)
Immediate - Emergency (5)	5.00	(12)	2.00	(4)


September 2023	Average Duration Utilities	Quantity	Average Duration Authority	Quantity
Major (1)	23.70	(27)	10.10	(10)
Standard (2)	4.73	(142)	5.76	(45)
Minor (3)	1.78	(250)	1.86	(92)
Immediate - Urgent (4)	2.89	(131)	1.00	(2)
Immediate - Emergency (5)	6.06	(16)	2.00	(2)



Selection Criteria

Works selected where Actual Start date is within the Date Range.

Average duration of Works by Works Category for SU Works (Class 1) and HA Works (Class 2).





Date Range from 01/01/2020 to 31/12/2024

October 2023	Average Duration Utilities	Quantity	Average Duration Authority	Quantity
Major (1)	15.71	(14)	7.33	(12)
Standard (2)	4.15	(193)	6.93	(27)
Minor (3)	1.99	(296)	1.59	(124)
Immediate - Urgent (4)	2.77	(153)	1.43	(14)
Immediate - Emergency (5)	6.86	(22)	1.00	(4)

November 2023	Average Duration Utilities	Quantity	Average Duration Authority	Quantity
Major (1)	57.20	(5)	9.56	(9)
Standard (2)	3.83	(187)	8.50	(16)
Minor (3)	1.75	(202)	1.57	(157)
Immediate - Urgent (4)	3.33	(153)	1.00	(30)
Immediate - Emergency (5)	4.00	(23)	0.00	(0)

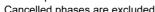
December 2023	Average Duration Utilities	Quantity	Average Duration Authority	Quantity
Major (1)	27.00	(7)	2.33	(3)
Standard (2)	4.42	(64)	5.25	(4)
Minor (3)	1.69	(167)	1.34	(62)
Immediate - Urgent (4)	3.76	(116)	1.44	(9)
Immediate - Emergency (5)	3.37	(27)	1.00	(1)



Selection Criteria

Works selected where Actual Start date is within the Date Range. Average duration of Works by Works Category for SU Works (Class 1) and HA Works (Class 2).

Phases not yet started are excluded, this may result in fluctuations in data compared to future report runs for the same date range.







Date Range from 01/01/2020 to 31/12/2024

January 2024	Average Duration Utilities	Quantity	Average Duration Authority	Quantity
Major (1)	22.41	(27)	1.00	(1)
Standard (2)	5.33	(46)	5.27	(11)
Minor (3)	1.81	(192)	1.73	(33)
Immediate - Urgent (4)	3.57	(169)	2.37	(19)
Immediate - Emergency (5)	5.78	(23)	0.00	(0)

February 2024	Average Duration Utilities	Quantity	Average Duration Authority	Quantity
Major (1)	15.17	(24)	35.36	(11)
Standard (2)	5.12	(74)	6.08	(12)
Minor (3)	1.72	(207)	3.07	(107)
Immediate - Urgent (4)	3.29	(123)	1.18	(22)
Immediate - Emergency (5)	8.83	(24)	2.00	(1)


March 2024	Average Duration Utilities	Quantity	Average Duration Authority	Quantity
Major (1)	18.35	(17)	2.08	(25)
Standard (2)	5.02	(49)	6.00	(8)
Minor (3)	1.77	(163)	1.43	(84)
Immediate - Urgent (4)	2.84	(116)	1.55	(11)
Immediate - Emergency (5)	7.29	(14)	0.00	(0)



Selection Criteria

Works selected where Actual Start date is within the Date Range.

Average duration of Works by Works Category for SU Works (Class 1) and HA Works (Class 2).





Date Range from 01/01/2020 to 31/12/2024

April 2024	Average Duration Utilities	Quantity	Average Duration Authority	Quantity
Major (1)	11.94	(18)	1.06	(32)
Standard (2)	5.57	(46)	5.91	(11)
Minor (3)	1.92	(251)	1.44	(57)
Immediate - Urgent (4)	3.05	(128)	1.00	(2)
Immediate - Emergency (5)	3.60	(10)	0.00	(0)

May 2024	Average Duration Utilities	Quantity	Average Duration Authority	Quantity
Major (1)	13.75	(20)	2.60	(10)
Standard (2)	5.58	(53)	6.09	(11)
Minor (3)	1.87	(367)	1.62	(109)
Immediate - Urgent (4)	2.99	(130)	1.16	(19)
Immediate - Emergency (5)	4.33	(24)	2.00	(1)

June 2024	Average Duration Utilities	Quantity	Average Duration Authority	Quantity
Major (1)	17.67	(12)	1.81	(91)
Standard (2)	4.98	(49)	6.40	(5)
Minor (3)	1.94	(206)	1.95	(120)
Immediate - Urgent (4)	3.41	(144)	2.17	(18)
Immediate - Emergency (5)	3.30	(10)	0.00	(0)



Selection Criteria

Works selected where Actual Start date is within the Date Range. Average duration of Works by Works Category for SU Works (Class 1) and HA Works

(Class 2).

Phases not yet started are excluded, this may result in fluctuations in data compared to future report runs for the same date range.



Date Range from 01/01/2020 to 31/12/2024

July 2024	Average Duration Utilities	Quantity	Average Duration Authority	Quantity
Major (1)	18.25	(20)	1.69	(32)
Standard (2)	5.48	(50)	7.00	(2)
Minor (3)	1.95	(292)	1.34	(105)
Immediate - Urgent (4)	2.75	(155)	1.00	(38)
Immediate - Emergency (5)	5.78	(9)	7.50	(2)

August 2024	Average Duration Utilities	Quantity	Average Duration Authority	Quantity
Major (1)	21.79	(19)	4.14	(14)
Standard (2)	5.54	(72)	5.73	(11)
Minor (3)	1.70	(265)	1.33	(105)
Immediate - Urgent (4)	2.75	(146)	1.13	(16)
Immediate - Emergency (5)	2.33	(3)	2.00	(1)

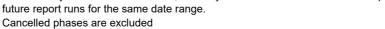
September 2024	Average Duration Utilities	Quantity	Average Duration Authority	Quantity
Major (1)	17.00	(24)	7.86	(7)
Standard (2)	5.09	(55)	5.57	(7)
Minor (3)	1.92	(429)	1.25	(117)
Immediate - Urgent (4)	3.02	(117)	1.00	(7)
Immediate - Emergency (5)	9.17	(6)	1.00	(2)



Selection Criteria

Works selected where Actual Start date is within the Date Range.

Average duration of Works by Works Category for SU Works (Class 1) and HA Works (Class 2).





Date Range from 01/01/2020 to 31/12/2024

October 2024	Average Duration Utilities	Quantity	Average Duration Authority	Quantity
Major (1)	12.82	(17)	8.54	(24)
Standard (2)	5.66	(38)	5.09	(11)
Minor (3)	1.88	(260)	1.36	(166)
Immediate - Urgent (4)	3.18	(146)	1.50	(4)
Immediate - Emergency (5)	3.61	(18)	1.00	(5)
	0.00	(3)	0.00	(0)


November 2024	Average Duration Utilities	Quantity	Average Duration Authority	Quantity
Major (1)	26.13	(8)	5.00	(10)
Standard (2)	4.69	(32)	5.00	(7)
Minor (3)	1.77	(284)	1.32	(115)
Immediate - Urgent (4)	3.09	(121)	1.00	(9)
Immediate - Emergency (5)	4.00	(9)	0.00	(0)
	0.71	(7)	0.00	(0)



Selection Criteria

Works selected where Actual Start date is within the Date Range. Average duration of Works by Works Category for SU Works (Class 1) and HA Works (Class 2).

Phases not yet started are excluded, this may result in fluctuations in data compared to future report runs for the same date range.



v2.3



Date Range from 01/01/2020 to 31/12/2024

December 2024	Average Duration Utilities	Quantity	Average Duration Authority	Quantity
Major (1)	4.00	(1)	5.50	(6)
Standard (2)	4.55	(22)	4.63	(8)
Minor (3)	1.72	(167)	1.11	(91)
Immediate - Urgent (4)	2.65	(92)	1.50	(6)
Immediate - Emergency (5)	9.00	(11)	0.00	(0)
	2.67	(3)	0.00	(0)



Selection Criteria

Works selected where Actual Start date is within the Date Range. Average duration of Works by Works Category for SU Works (Class 1) and HA Works (Class 2).

Phases not yet started are excluded, this may result in fluctuations in data compared to future report runs for the same date range.

